



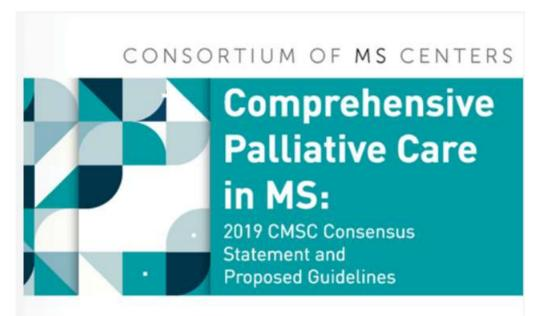
Palliative Care and Complex Rehab Technology



Jean L. Minkel, PT, ATP Senior Vice President

Independence Care System 25 Elm Place, 5th Floor, Brooklyn, NY 11201 400 East Fordham Road, 10th Floor, Bronx, NY 10458 1.877.ICS.2525 | www.icsny.org

Palliative Care Consensus Committee



COMPREHENSIVE PALLIATIVE CARE IN MS

CMSC Consensus Statement and Proposed Guidelines



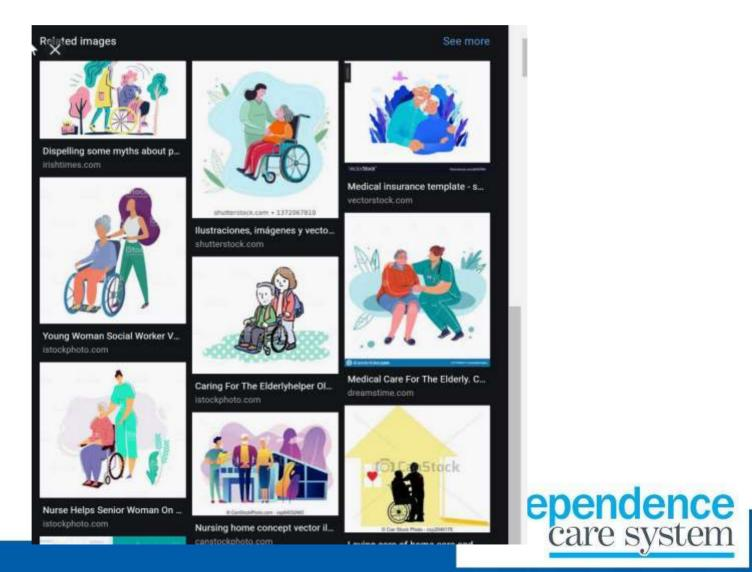
MULTIPLE SCLEROSIS CENTERS



What comes to mind when you hear the words – 'Palliative Care'?



Search for *Images* of Palliative Care



Palliative Care

Palliative care is an *interdisciplinary* care delivery system designed to anticipate, prevent, and manage:

- physical,
- psychological,
- social, and
- spiritual suffering

to optimize quality of life for patients, their families and caregivers.

- National Consensus Project for Quality Palliative Care



How is Palliative Care the same as or different from Hospice Care?



5 key pointers to consider in providing care

- Pointer #1 Communication is the Key
- Pointer #2 Symptom Management is essential
- Pointer #3 Support for caregivers is important
- Pointer #4 Palliative Care when combined with care of patients with MS will benefit patients, families and the MS Care Team
- Pointer #5 Advance care planning should be part of every patient's routine care



How is providing Palliative Care the same as or different from providing **Complex Rehab** Technology services?



Pointer #1 Communication is the Key

- Have you thought about your own Advance Directives?
- Are you comfortable discussing loss of function with a client?
- How might you bring up these subjects with a client who needs CRT, due to loss of function?





Pointer #2 Symptom Management is Essential

- Impact of Disease Modulating Therapies (DMTs) on management of persons with MS
- How can CRT assist in management of persons with Advanced MS?
- What 'symptoms' can CRT help address?



Pointer #3 Support for caregivers is important.

- What are some of the challenges in providing care to clients with a progressive condition?
 - Health Care providers?
 - Formal and Informal Caregivers?
- What's the impact of losing the ability to walk for a person with MS?
 - How might this loss impact a family member and /or care giver?
- How might CRT assist a care giver?



Pointer #4

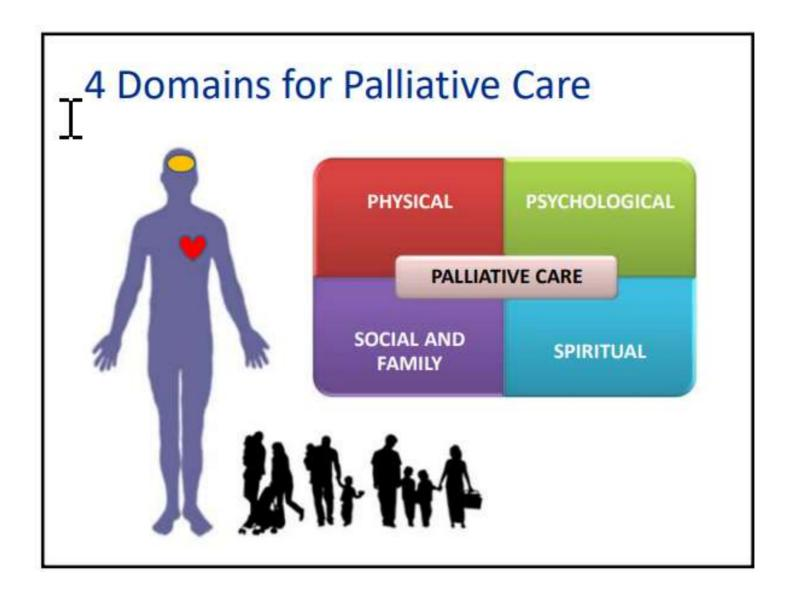
Palliative Care when combined with care of patients with MS will benefit patients, families and the MS Care Team.

MS Patients and Families

 Unhurried, often revisited, discussions about a person's wishes and exploration of 'what matters most' is most helpful BEFORE a health crisis is so important. **MS Care Team**

 Participation in an interdisciplinary team willing to honestly discuss CARE as well as drug therapies, helps manage emotions and expectations.







Pointer #5 Advance care planning should be part of every patient's routine care.

- What currently routine care does YOUR PCP provides during an annual physical?
- What do we as CRT providers, routinely review with our clients?
- What might we, as CRT providers, want included in advance care planning as part of 'routine care' when providing Palliative Care?



Palliative Care and CRT

Domains


- Physical
- Psychological
- Social and Family
- Spiritual

CRT Impact

- Offers options for mobility and comfort in different positions.
- Be aware of 'symbol' of disability.
- Access to devices to ease demands of providing care.
- Social Participation can be good for the soul!!



The Consensus Statement



COMPREHENSIVE PALLIATIVE CARE IN MS

CMSC Consensus Statement and Proposed Guidelines

https://www.mscare.org/page/palliative



